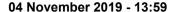


Race 1: IRON JACK 4YO & UP MAIDEN HANDICAP - 1000m





Track Rating: Good 3, Weather: Fine, Rail Position: True

Dista Field		To Go es				800m 0:12.86 (0:12.86)	600m 0:23.57 (0:10.71)	400m 0:34.46 (0:10.88)	200m 0:45.79 (0:11.33)	Finish 0:57.36 (0:11.56)	Official Finish Time		
Rank	TAE	3 Horse	Barrier	Top Speed [km/h]	Fastest 200m							Last 600m	Distance Travelled [m]
1	2	MOSHT UP	8	72.1	0:10.76	0:12.91 [3]	0:23.67 [3]	0:34.46 [1]	0:45.79 [1]	0:57.36 [1]	0:57.36	0:33.69	1004.1
		Ryan Plumb		600m	600m	(0:12.91)	(0:10.76)	(0:10.79)	(0:11.33)	(0:11.57)			
2	9	PERSUE	4	70.2	0:10.72	0:12.91 [2]	0:23.63 [2]	0:34.51 [2]	0:46.07 [2]	0:57.91 [2]	0:57.93	0:34.28	999.8
		Matthew Bennett		600m	600m	(0:12.91)	(0:10.72)	(0:10.88)	(0:11.56)	(0:11.84)			
3	5	CASCADE COUNTY	1	68.5	0:10.84	0:13.09 [4]	0:23.93 [5]	0:34.81 [5]	0:46.30 [3]	0:58.35 [3]	0:58.36	0:34.42	1002.0
		Matthew McGuren		600m	600m	(0:13.09)	(0:10.84)	(0:10.88)	(0:11.49)	(0:12.05)			
4	1	IN FOR A DOLLAR	9	68.7	0:10.86	0:13.53 [9]	0:24.46 [9]	0:35.32 [8]	0:46.83 [8]	0:58.45 [4]	0:58.46	0:33.99	1002.1
		Raymond Spokes		600m	400m	(0:13.53)	(0:10.93)	(0:10.86)	(0:11.51)	(0:11.62)			
5	6	DEGRADGRA	5	72.1	0:10.74	0:13.09 [5]	0:23.83 [4]	0:34.78 [4]	0:46.36 [4]	0:58.69 [5]	0:58.70	0:34.86	1004.0
		Minehiko Shimodaira		600m	600m	(0:13.09)	(0:10.74)	(0:10.95)	(0:11.58)	(0:12.33)			
6	3	URBAN APPEAL	3	70.1	0:10.82	0:13.28 [8]	0:24.10 [6]	0:35.02 [6]	0:46.68 [6]	0:59.13 [6]	0:59.14	0:35.03	1005.3
		Jake Bayliss		600m	600m	(0:13.28)	(0:10.82)	(0:10.92)	(0:11.66)	(0:12.45)			
7	10	SPRING NYMPH	11	72.4	0:10.71	0:12.86 [1]	0:23.57 [1]	0:34.53 [3]	0:46.52 [5]	0:59.12 [7]	0:59.14	0:35.55	1008.4
		Noriyuki Masuda		600m	600m	(0:12.86)	(0:10.71)	(0:10.96)	(0:11.99)	(0:12.60)			
8	8	MORINGA'S BELLE	10	68.4	0:10.91	0:13.63 [10]	0:24.65 [10]	0:35.56 [10]	0:47.53 [10]	0:59.38 [8]	0:59.40	0:34.73	1003.7
		Olivia Pickering		600m	400m	(0:13.63)	(0:11.02)	(0:10.91)	(0:11.97)	(0:11.85)			
9	11	UPTOOIT	6	68.8	0:11.01	0:13.13 [6]	0:24.14 [8]	0:35.34 [9]	0:47.27 [9]	0:59.50 [9]	0:59.51	0:35.36	1005.7
		Jon Grisedale		600m	600m	(0:13.13)	(0:11.01)	(0:11.20)	(0:11.93)	(0:12.23)			
10	7	IT'S MYSTIC	2	69.0	0:10.86	0:13.27 [7]	0:24.13 [7]	0:35.06 [7]	0:46.73 [7]	0:59.58 [10]	0:59.59	0:35.45	1002.5
		Jasen Watkins		600m	600m	(0:13.27)	(0:10.86)	(0:10.93)	(0:11.67)	(0:12.85)			

Scratched: Caribbean Beauty (4)

Report Created: Mon 4 November 2019 17:47 GMT (Note: Timing is based on position data)

[] Ranking at each section and finish No data available at this section

No data available NA

TAB Saddle cloth number

DNF Did not finish DNT Did not track



Page 1/13



Race 2: TWEED HEADS BOWLS CLUB BENCHMARK 66 HANDICAP - 2650m

04 November 2019 - 14:33



Track Rating: Good 3, Weather: Fine, Rail Position: True

Dista Field		To Go es				2400m 0:17.31 (0:17.31)	2200m 0:28.52 (0:11.21)	2000m 0:40.11 (0:11.59)	1800m 0:52.14 (0:12.02)	1600m 1:04.93 (0:12.79)	1400m 1:18.93 (0:14.00)	1200m 1:32.98 (0:14.04)		
Rank	TAE	3 Horse	Barrier	Top Speed [km/h]	Fastest 200m								Last 600m	Distance Travelled [m]
1	5	HUMILITY	2	61.9	0:11.90	0:18.60 [6]	0:30.62 [6]	0:42.63 [6]	0:54.64 [6]	1:07.18 [6]	1:20.69 [7]	1:34.68 [7]	0:36.34	2668.2
		Noriyuki Masuda		200m	400m	(0:18.59)	(0:12.02)	(0:12.01)	(0:12.02)	(0:12.53)	(0:13.51)	(0:13.99)		
2	3	LOVING HOME	3	62.0	0:11.90	0:18.47 [5]	0:30.44 [5]	0:42.40 [5]	0:54.30 [5]	1:06.84 [5]	1:20.32 [4]	1:34.36 [5]	0:37.27	2660.5
		Jon Grisedale		2000m	1800m	(0:18.46)	(0:11.98)	(0:11.95)	(0:11.90)	(0:12.54)	(0:13.48)	(0:14.05)		
3	1	PEAK HILL	1	61.5	0:11.94	0:18.96 [7]	0:30.91 [7]	0:42.85 [7]	0:54.82 [7]	1:07.27 [7]	1:20.65 [6]	1:34.67 [6]	0:37.19	2659.2
		Matthew McGuren		2000m	2000m	(0:18.95)	(0:11.95)	(0:11.94)	(0:11.97)	(0:12.46)	(0:13.37)	(0:14.02)		
4	4	LOOKIN' AT YOU	6	62.2	0:11.87	0:17.91 [3]	0:29.85 [3]	0:41.72 [4]	0:53.69 [4]	1:06.32 [3]	1:20.09 [3]	1:34.03 [3]	0:37.48	2669.2
		Matthew Bennett		2200m	2000m	(0:17.90)	(0:11.94)	(0:11.87)	(0:11.98)	(0:12.62)	(0:13.78)	(0:13.94)		
5	7	MOGUL	7	65.7	0:11.29	0:17.33 [2]	0:28.63 [2]	0:40.33 [2]	0:52.59 [2]	1:05.85 [2]	1:19.71 [2]	1:33.82 [2]	0:38.33	2682.1
		Brooke Ainsworth		2200m	2200m	(0:17.33)	(0:11.29)	(0:11.70)	(0:12.27)	(0:13.25)	(0:13.86)	(0:14.12)		
6	6	KIRA'S BEAT	4	62.7	0:11.81	0:18.02 [4]	0:29.91 [4]	0:41.71 [3]	0:53.66 [3]	1:06.43 [4]	1:20.32 [5]	1:34.24 [4]	0:38.85	2658.9
		Jayden Barrie		2000m	2000m	(0:18.01)	(0:11.89)	(0:11.81)	(0:11.95)	(0:12.76)	(0:13.90)	(0:13.92)		
7	2	CRAIGLEA CETINA	5	65.8	0:11.21	0:17.31 [1]	0:28.52 [1]	0:40.11 [1]	0:52.14 [1]	1:04.93 [1]	1:18.93 [1]	1:32.98 [1]	0:41.09	2677.6
		Anthony Allen		2200m	2200m	(0:17.30)	(0:11.21)	(0:11.60)	(0:12.02)	(0:12.80)	(0:14.00)	(0:14.05)		

Report Created: Mon 4 November 2019 17:47 GMT (Note: Timing is based on position data)

[] Ranking at each section and finish .:-..- No data available at this section

No data available

TAB Saddle cloth number



Page 2/13



Race 2: TWEED HEADS BOWLS CLUB BENCHMARK 66 HANDICAP - 2650m

04 November 2019 - 14:33



Track Rating: Good 3, Weather: Fine, Rail Position: True

	ance d Tim	To Go es				1000m 1:47.64 (1:47.64)	800m 2:00.66 (0:13.02)	600m 2:13.26 (0:12.60)	400m 2:25.47 (0:12.21)	200m 2:37.60 (0:12.12)	Finish 2:49.95 (0:12.35)	Official Finish Time		
Ranl	TAE	3 Horse	Barrier	Top Speed [km/h]	Fastest 200m								Last 600m	Distance Travelled [m]
1	5	HUMILITY	2	61.9	0:11.90	1:48.40 [7]	2:01.26 [5]	2:13.60 [5]	2:25.51 [2]	2:37.60 [1]	2:49.95 [1]	2:49.95	0:36.34	2668.2
		Noriyuki Masuda		200m	400m	(0:13.72)	(0:12.86)	(0:12.35)	(0:11.90)	(0:12.09)	(0:12.35)			
2	3	LOVING HOME	3	62.0	0:11.90	1:47.99 [5]	2:01.00 [4]	2:13.48 [3]	2:25.51 [3]	2:37.68 [2]	2:50.75 [2]	2:50.74	0:37.27	2660.5
		Jon Grisedale		2000m	1800m	(0:13.63)	(0:13.00)	(0:12.48)	(0:12.04)	(0:12.16)	(0:13.07)			
3	1	PEAK HILL	1	61.5	0:11.94	1:48.35 [6]	2:01.30 [7]	2:13.80 [6]	2:25.92 [5]	2:38.30 [4]	2:50.99 [3]	2:50.98	0:37.19	2659.2
		Matthew McGuren		2000m	2000m	(0:13.69)	(0:12.95)	(0:12.50)	(0:12.11)	(0:12.38)	(0:12.70)			
4	4	LOOKIN' AT YOU	6	62.2	0:11.87	1:47.75 [3]	2:00.94 [3]	2:13.55 [4]	2:25.79 [4]	2:38.38 [5]	2:51.02 [4]	2:51.02	0:37.48	2669.2
		Matthew Bennett		2200m	2000m	(0:13.71)	(0:13.19)	(0:12.61)	(0:12.25)	(0:12.58)	(0:12.65)			
5	7	MOGUL	7	65.7	0:11.29	1:47.64 [1]	2:00.66 [1]	2:13.26 [1]	2:25.47 [1]	2:38.15 [3]	2:51.59 [5]	2:51.55	0:38.33	2682.1
		Brooke Ainsworth		2200m	2200m	(0:13.81)	(0:13.02)	(0:12.60)	(0:12.22)	(0:12.68)	(0:13.43)			
6	6	KIRA'S BEAT	4	62.7	0:11.81	1:47.95 [4]	2:01.29 [6]	2:13.81 [7]	2:26.32 [7]	2:39.21 [6]	2:52.66 [6]	2:52.63	0:38.85	2658.9
		Jayden Barrie		2000m	2000m	(0:13.70)	(0:13.34)	(0:12.52)	(0:12.51)	(0:12.89)	(0:13.45)			
7	2	CRAIGLEA CETINA	5	65.8	0:11.21	1:47.66 [2]	2:00.66 [2]	2:13.33 [2]	2:26.05 [6]	2:39.70 [7]	2:54.42 [7]	2:54.39	0:41.09	2677.6
		Anthony Allen		2200m	2200m	(0:14.67)	(0:13.00)	(0:12.68)	(0:12.71)	(0:13.65)	(0:14.73)			

Report Created: Mon 4 November 2019 17:47 GMT (Note: Timing is based on position data)



NA

Ranking at each section and finish No data available at this section

No data available

TAB Saddle cloth number

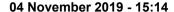
Did not finish Did not track



Page 3/13



Race 3: BALLINA FAIR CLASS 1 HANDICAP - 1000m





Track Rating: Good 3, Weather: Fine, Rail Position: True

Dista Field		To Go es				800m 0:12.80 (0:12.80)	600m 0:23.66 (0:10.86)	400m 0:34.78 (0:11.11)	200m 0:46.39 (0:11.61)	Finish 0:58.09 (0:11.69)	Official Finish Time		
Rank	TAE	3 Horse	Barrier	Top Speed [km/h]	Fastest 200m							Last 600m	Distance Travelled [m]
1	1	BLEVIO	2	68.2	0:10.90	0:13.17 [5]	0:24.06 [5]	0:35.17 [5]	0:46.64 [4]	0:58.09 [1]	0:58.09	0:34.02	1001.3
		Matthew Bennett		600m	600m	(0:13.16)	(0:10.90)	(0:11.11)	(0:11.47)	(0:11.44)			
2	6	SAVANNA JEUNE	8	70.5	0:10.91	0:12.91 [2]	0:23.82 [2]	0:34.96 [3]	0:46.47 [2]	0:58.18 [2]	0:58.19	0:34.36	1005.4
		Luke Rolls		600m	600m	(0:12.91)	(0:10.91)	(0:11.14)	(0:11.51)	(0:11.71)			
3	2	CRACKAVIEW	3	69.0	0:10.90	0:12.93 [3]	0:23.83 [3]	0:34.95 [2]	0:46.56 [3]	0:58.26 [3]	0:58.27	0:34.44	1001.1
		Emily Atkinson		600m	600m	(0:12.92)	(0:10.90)	(0:11.13)	(0:11.61)	(0:11.70)			
4	8	I'M JACKO	4	67.7	0:10.98	0:13.28 [6]	0:24.26 [6]	0:35.31 [7]	0:46.84 [7]	0:58.29 [4]	0:58.30	0:34.03	1004.7
		Jon Grisedale		600m	600m	(0:13.28)	(0:10.98)	(0:11.05)	(0:11.52)	(0:11.46)			
5	3	GENERAL WITT	5	69.6	0:10.86	0:12.80 [1]	0:23.66 [1]	0:34.78 [1]	0:46.39 [1]	0:58.30 [5]	0:58.31	0:34.64	1003.2
		Rikki Palmer		600m	600m	(0:12.80)	(0:10.86)	(0:11.11)	(0:11.61)	(0:11.92)			
6	5	MY BEST SELLER	1	68.1	0:10.78	0:13.41 [7]	0:24.42 [7]	0:35.20 [6]	0:46.73 [6]	0:58.58 [6]	0:58.58	0:34.16	1005.8
		Laura Cheshire		400m	400m	(0:13.41)	(0:11.01)	(0:10.78)	(0:11.52)	(0:11.86)			
7	9	CRAIGLEA ALTONA	7	69.2	0:10.95	0:13.08 [4]	0:24.03 [4]	0:35.14 [4]	0:46.69 [5]	0:58.64 [7]	0:58.65	0:34.61	1004.7
		Anthony Allen		600m	600m	(0:13.08)	(0:10.95)	(0:11.11)	(0:11.55)	(0:11.95)			

Scratched: Betajet (4), Daunting Duchess (7)

Report Created: Mon 4 November 2019 17:47 GMT (Note: Timing is based on position data)

Ranking at each section and finishNo data available at this section

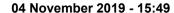
TAB Saddle cloth number



Page 4/13



Race 4: SLIPWAY HOTEL BENCHMARK 58 HANDICAP - 1000m





Track Rating: Good 3, Weather: Fine, Rail Position: True

	ance d Tim	To Go nes				800m 0:13.05 (0:13.05)	600m 0:24.24 (0:11.18)	400m 0:35.67 (0:11.43)	200m 0:47.09 (0:11.42)	Finish 0:58.17 (0:11.07)	Official Finish Time		
Ran	k TAI	B Horse	Barrier	Top Speed [km/h]	Fastest 200m							Last 600m	Distance Travelled [m]
1	6	MECUM	2	68.0	0:11.08	0:13.05 [1]	0:24.24 [1]	0:35.67 [1]	0:47.09 [1]	0:58.17 [1]	0:58.17	0:33.93	1001.3
		Raymond Spokes		600m	Finish	(0:13.05)	(0:11.18)	(0:11.43)	(0:11.42)	(0:11.08)			
2	3	MY COUSIN STEVE	4	67.2	0:11.39	-:	0:24.34 [2]	0:35.73 [2]	0:47.14 [2]	0:58.57 [2]	0:58.56	0:34.23	,-
		Luke Rolls		600m	400m		(0:24.33)	(0:11.39)	(0:11.42)	(0:11.42)			
3	2	OLD TRIESTE	9	67.0	0:11.27	0:13.52 [5]	0:24.80 [6]	0:36.23 [6]	0:47.77 [6]	0:59.05 [3]	0:59.05	0:34.24	1004.1
		Matthew McGuren		600m	Finish	(0:13.51)	(0:11.29)	(0:11.42)	(0:11.55)	(0:11.27)			
4	4	DEXTER DUTTON	6	67.2	0:11.29	0:13.27 [2]	0:24.57 [4]	0:36.02 [4]	0:47.59 [3]	0:59.07 [4]	0:59.06	0:34.51	1004.7
		Emily Atkinson		600m	600m	(0:13.27)	(0:11.29)	(0:11.45)	(0:11.57)	(0:11.49)			
5	7	BRAD THE LAD	3	66.0	0:11.23	0:13.29 [3]	0:24.52 [3]	0:36.01 [3]	0:47.60 [4]	0:59.12 [5]	0:59.10	0:34.60	1002.4
		Melissa Cox		600m	600m	(0:13.28)	(0:11.23)	(0:11.49)	(0:11.59)	(0:11.52)			
6	5	BLACK MOSHEEN	7	67.2	0:11.40	0:13.31 [4]	0:24.72 [5]	0:36.18 [5]	0:47.65 [5]	0:59.44 [6]	0:59.44	0:34.72	1007.0
		Matthew Bennett		600m	600m	(0:13.31)	(0:11.40)	(0:11.46)	(0:11.47)	(0:11.79)			

Scratched: Lord of the Dreamz (8), Spot On Spud (1), Duellator (9)

Report Created: Mon 4 November 2019 17:47 GMT (Note: Timing is based on position data)

[] Ranking at each section and finish .:-..- No data available at this section

No data available

NA

TAB Saddle cloth number
DNF Did not finish
DNT Did not track





Race 5: TAB CLASS 3 HANDICAP - 1400m

04 November 2019 - 16:28



Track Rating: Good 3, Weather: Fine, Rail Position: True

Distance To Go	1200m	1000m	800m	600m	400m	200m
Field Times	0:13.97	0:25.48	0:37.33	0:48.90	1:00.05	1:11.69
	(0:13.97)	(0:11.50)	(0:11.85)	(0:11.56)	(0:11.15)	(0:11.63)

Rank	TAE	3 Horse	Barrier	Top Speed [km/h]	Fastest 200m							Last 600m	Distance Travelled [m]
1	3	VIKING RAID	2	65.3	0:11.15	0:13.97 [1]	0:25.48 [1]	0:37.33 [1]	0:48.90 [1]	1:00.05 [1]	1:11.69 [1]	0:35.21	1402.8
		Jake Bayliss		400m	400m	(0:13.97)	(0:11.51)	(0:11.85)	(0:11.57)	(0:11.15)	(0:11.63)		
2	2	NATURAL FORCE	4	66.1	0:11.02	0:14.47 [4]	0:26.06 [4]	0:37.83 [4]	0:49.62 [4]	1:00.64 [2]	1:12.46 [2]	0:35.00	1407.2
		Ryan Plumb		400m	400m	(0:14.47)	(0:11.59)	(0:11.77)	(0:11.79)	(0:11.02)	(0:11.82)		
3	4	ELTIZAAM	1	65.0	0:11.18	0:14.33 [3]	0:25.97 [3]	0:37.77 [3]	0:49.57 [3]	1:00.75 [4]	1:12.63 [3]	0:35.31	1401.5
		Matthew McGuren		400m	400m	(0:14.33)	(0:11.64)	(0:11.80)	(0:11.79)	(0:11.18)	(0:11.89)		
4	5	THE PALMS	3	64.8	0:11.27	0:14.13 [2]	0:25.69 [2]	0:37.62 [2]	0:49.45 [2]	1:00.71 [3]	1:12.67 [4]	0:35.54	1406.5
		Andrew Mallyon		400m	400m	(0:14.12)	(0:11.57)	(0:11.93)	(0:11.82)	(0:11.27)	(0:11.96)		
5	6	DASH FOR VAN	6	64.9	0:11.22	0:14.64 [5]	0:26.20 [5]	0:38.05 [5]	0:49.97 [5]	1:01.19 [5]	1:13.05 [5]	0:35.36	1406.3
		Anthony Allen		400m	400m	(0:14.64)	(0:11.56)	(0:11.85)	(0:11.92)	(0:11.22)	(0:11.85)		
6	1	KITTEAU	8	65.8	0:11.12	0:14.89 [8]	0:26.60 [8]	0:38.54 [8]	0:50.26 [8]	1:01.38 [6]	1:13.15 [6]	0:35.23	1408.1
		Luke Rolls		400m	400m	(0:14.88)	(0:11.72)	(0:11.94)	(0:11.72)	(0:11.12)	(0:11.77)		
7	7	YEAH THE BOYS	5	64.1	0:11.38	0:14.72 [6]	0:26.37 [7]	0:38.32 [7]	0:50.26 [7]	1:01.63 [7]	1:13.71 [7]	0:36.31	1407.1
		Laura Cheshire		400m	400m	(0:14.72)	(0:11.64)	(0:11.96)	(0:11.93)	(0:11.38)	(0:12.08)		
8	8	STATELY BOY	7	65.3	0:11.54	0:14.75 [7]	0:26.30 [6]	0:38.14 [6]	0:50.08 [6]	1:01.81 [8]	1:14.61 [8]	0:38.80	1402.7
		Brooke Ainsworth		1000m	1000m	(0:14.75)	(0:11.54)	(0:11.85)	(0:11.94)	(0:11.73)	(0:12.80)		

Report Created: Mon 4 November 2019 17:47 GMT (Note: Timing is based on position data)

[] Ranking at each section and finish .:-..- No data available at this section

NA

No data available at this section No data available

TAB Saddle cloth number
DNF Did not finish
DNT Did not track





Race 5: TAB CLASS 3 HANDICAP - 1400m

04 November 2019 - 16:28



Track Rating: Good 3, Weather: Fine, Rail Position: True

Distance To Go Field Times

Finish

1:24.12 Official (1:24.12) **Finish Time**

Rank	TAI	B Horse	Barrier	Top Speed [km/h]	Fastest 200m				Last 600m	Distance Travelled [m]
1	3	VIKING RAID	2	65.3	0:11.15	1:24.12 [1]	1:24.12		0:35.21	1402.8
		Jake Bayliss		400m	400m	(0:12.43)				
2	2	NATURAL FORCE	4	66.1	0:11.02	1:24.62 [2]	1:24.63		0:35.00	1407.2
		Ryan Plumb		400m	400m	(0:12.16)				
3	4	ELTIZAAM	1	65.0	0:11.18	1:24.88 [3]	1:24.89		0:35.31	1401.5
		Matthew McGuren		400m	400m	(0:12.24)				
4	5	THE PALMS	3	64.8	0:11.27	1:24.98 [4]	1:24.98		0:35.54	1406.5
		Andrew Mallyon		400m	400m	(0:12.31)				
5	6	DASH FOR VAN	6	64.9	0:11.22	1:25.33 [5]	1:25.34		0:35.36	1406.3
		Anthony Allen		400m	400m	(0:12.29)				
6	1	KITTEAU	8	65.8	0:11.12	1:25.49 [6]	1:25.50		0:35.23	1408.1
		Luke Rolls		400m	400m	(0:12.34)				
7	7	YEAH THE BOYS	5	64.1	0:11.38	1:26.56 [7]	1:26.55		0:36.31	1407.1
		Laura Cheshire		400m	400m	(0:12.85)				
8	8	STATELY BOY	7	65.3	0:11.54	1:28.88 [8]	1:28.85		0:38.80	1402.7
		Brooke Ainsworth		1000m	1000m	(0:14.27)				

Report Created: Mon 4 November 2019 17:47 GMT (Note: Timing is based on position data)

[] No data available

NA

TAB Saddle cloth number



Page 7/13



Race 6: THE MISSION @ AQUIS FARM CG&E MAIDEN PLATE - 1300m





Track Rating: Good 3, Weather: Fine, Rail Position: True

	ance d Tim	To Go es				1200m 0:08.25 (0:08.25)	1000m 0:19.35 (0:11.10)	800m 0:30.54 (0:11.18)	600m 0:42.20 (0:11.66)	400m 0:54.10 (0:11.89)	200m 1:06.38 (0:12.28)		
Ranl	(TAI	3 Horse	Barrier	Top Speed [km/h]	Fastest 200m							Last 600m	Distance Travelled [m]
1	5	PRINCE OF BRAEMAR	3	65.8	0:11.31	0:08.77 [9]	0:20.08 [8]	0:31.54 [7]	0:43.12 [7]	0:54.75 [7]	1:06.84 [6]	0:35.73	1302.4
		Luke Rolls		1000m	1000m	(0:08.77)	(0:11.31)	(0:11.45)	(0:11.59)	(0:11.63)	(0:12.09)		
2	9	BYRON BUOY	1	66.3	0:11.14	0:08.57 [6]	0:19.71 [5]	0:31.04 [4]	0:42.62 [4]	0:54.51 [4]	1:06.64 [4]	0:36.24	1303.0
		Matthew McGuren		1000m	1000m	(0:08.56)	(0:11.14)	(0:11.33)	(0:11.58)	(0:11.89)	(0:12.14)		
3	2	HARRYUP	8	71.2	0:11.02	0:08.69 [8]	0:19.72 [6]	0:31.33 [6]	0:43.03 [6]	0:54.57 [5]	1:06.61 [3]	0:36.04	1312.8
		Brooke Ainsworth		1000m	1000m	(0:08.69)	(0:11.02)	(0:11.61)	(0:11.71)	(0:11.54)	(0:12.03)		
4	7	TELECOM DANEWIN	4	67.4	0:11.08	0:08.28 [2]	0:19.35 [1]	0:30.61 [2]	0:42.22 [2]	0:54.10 [1]	1:06.38 [1]	0:36.91	1302.6
		Jag Guthmann-Chester		1000m	1000m	(0:08.27)	(0:11.08)	(0:11.26)	(0:11.61)	(0:11.87)	(0:12.28)		
5	6	TAIKUN TOMMY	5	64.9	0:11.35	0:08.58 [7]	0:20.12 [9]	0:31.94 [9]	0:43.46 [9]	0:54.81 [8]	1:06.93 [8]	0:35.77	1310.5
		Peter Graham		1000m	400m	(0:08.58)	(0:11.54)	(0:11.82)	(0:11.51)	(0:11.35)	(0:12.13)		
6	11	FALLOW	7	67.5	0:11.10	0:08.30 [3]	0:19.40 [2]	0:30.69 [3]	0:42.47 [3]	0:54.34 [3]	1:06.57 [2]	0:36.88	1307.1
		Anthony Allen		1000m	1000m	(0:08.29)	(0:11.10)	(0:11.29)	(0:11.78)	(0:11.87)	(0:12.23)		
7	8	WILD THIEF	12	67.9	0:11.00	0:08.44 [5]	0:19.44 [4]	0:30.54 [1]	0:42.20 [1]	0:54.10 [2]	1:06.69 [5]	0:38.07	1310.0
		Noriyuki Masuda		1000m	1000m	(0:08.43)	(0:11.00)	(0:11.10)	(0:11.67)	(0:11.90)	(0:12.59)		
8	4	MONSUN SOLDIER	9	66.0	0:11.41	0:08.43 [4]	0:19.84 [7]	0:31.65 [8]	0:43.27 [8]	0:54.98 [9]	1:07.39 [9]	0:37.56	1306.6
		Laura Cheshire		1000m	1000m	(0:08.43)	(0:11.41)	(0:11.81)	(0:11.61)	(0:11.71)	(0:12.41)		
9	12	NICE RETORT	10	67.4	0:11.18	0:08.25 [1]	0:19.44 [3]	0:31.07 [5]	0:42.80 [5]	0:54.63 [6]	1:06.89 [7]	0:38.14	1308.0
		Jake Bayliss		1000m	1000m	(0:08.25)	(0:11.18)	(0:11.63)	(0:11.73)	(0:11.84)	(0:12.25)		

Scratched: Applicant (1), He's All White (3), Dansdale (10)

Report Created: Mon 4 November 2019 17:47 GMT (Note: Timing is based on position data)

[] Ranking at each section and finish .:-..- No data available at this section

NA No data available

TAB Saddle cloth number

DNF Did not finishDNT Did not track



Page 8/13



Race 6: THE MISSION @ AQUIS FARM CG&E MAIDEN PLATE - 1300m



04 November 2019 - 17:04

Track Rating: Good 3, Weather: Fine, Rail Position: True

Distance To Go
Field Times

1:18.86 Official (1:18.86) Finish Time

Finish

						(1.10.00)	i iiiisii Tiiiic		
Rank	(TAE	3 Horse	Barrier	Top Speed [km/h]	Fastest 200m			Last 600m	Distance Travelled [m]
1	5	PRINCE OF BRAEMAR	3	65.8	0:11.31	1:18.86 [1]	1:18.86	0:35.73	1302.4
		Luke Rolls		1000m	1000m	(0:12.01)			
2	9	BYRON BUOY	1	66.3	0:11.14	1:18.86 [2]	1:18.86	0:36.24	1303.0
		Matthew McGuren		1000m	1000m	(0:12.21)			
3	2	HARRYUP	8	71.2	0:11.02	1:19.08 [3]	1:19.03	0:36.04	1312.8
		Brooke Ainsworth		1000m	1000m	(0:12.47)			
4	7	TELECOM DANEWIN	4	67.4	0:11.08	1:19.14 [4]	1:19.15	0:36.91	1302.6
		Jag Guthmann-Chester		1000m	1000m	(0:12.76)			
5	6	TAIKUN TOMMY	5	64.9	0:11.35	1:19.23 [5]	1:19.25	0:35.77	1310.5
		Peter Graham		1000m	400m	(0:12.29)			
6	11	FALLOW	7	67.5	0:11.10	1:19.35 [6]	1:19.37	0:36.88	1307.1
		Anthony Allen		1000m	1000m	(0:12.78)			
7	8	WILD THIEF	12	67.9	0:11.00	1:20.27 [7]	1:20.26	0:38.07	1310.0
		Noriyuki Masuda		1000m	1000m	(0:13.58)			
8	4	MONSUN SOLDIER	9	66.0	0:11.41	1:20.83 [8]	1:20.83	0:37.56	1306.6
		Laura Cheshire		1000m	1000m	(0:13.44)			
9	12	NICE RETORT	10	67.4	0:11.18	1:20.94 [9]	1:20.93	0:38.14	1308.0
		Jake Bayliss		1000m	1000m	(0:14.05)			

Scratched: Applicant (1), He's All White (3), Dansdale (10)

Report Created: Mon 4 November 2019 17:47 GMT (Note: Timing is based on position data)

[] Ranking at each section and finish .:-..- No data available at this section

NA No data available

TAB Saddle cloth number
DNF Did not finish
DNT Did not track





Race 7: CAV AUDIO VISUAL SECURITY F&M MAIDEN PLATE - 1300m



04 November 2019 - 17:39

Track Rating: Good 3, Weather: Fine, Rail Position: True

	ance d Tim	To Go es				1200m 0:08.49 (0:08.49)	1000m 0:20.14 (0:11.65)	800m 0:32.50 (0:12.35)	600m 0:44.99 (0:12.48)	400m 0:56.69 (0:11.70)	200m 1:08.27 (0:11.58)		
Ranl	TAE	3 Horse	Barrier	Top Speed [km/h]	Fastest 200m							Last 600m	Distance Travelled [m]
1	13	TOOTS IS TOPS	11	64.4	0:11.58	0:08.49 [1]	0:20.14 [1]	0:32.50 [1]	0:44.99 [1]	0:56.69 [1]	1:08.27 [1]	0:34.98	1305.8
		Jake Bayliss		1000m	200m	(0:08.48)	(0:11.66)	(0:12.35)	(0:12.49)	(0:11.70)	(0:11.58)		
2	14	VOLTRI	9	63.3	0:11.59	0:08.53 [2]	0:20.34 [3]	0:32.72 [3]	0:45.23 [3]	0:56.93 [4]	1:08.52 [2]	0:35.13	1303.0
		Jag Guthmann-Chester		1000m	200m	(0:08.52)	(0:11.82)	(0:12.37)	(0:12.51)	(0:11.70)	(0:11.59)		
3	4	LOCUST	12	64.1	0:11.70	0:08.57 [3]	0:20.26 [2]	0:32.61 [2]	0:45.09 [2]	0:56.78 [2]	1:08.57 [3]	0:35.40	1308.2
		Matthew McGuren		1000m	1000m	(0:08.56)	(0:11.70)	(0:12.35)	(0:12.47)	(0:11.70)	(0:11.78)		
4	2	CALABRIA	4	63.5	0:11.54	0:08.99 [10]	0:20.74 [6]	0:33.09 [6]	0:45.31 [4]	0:56.85 [3]	1:08.75 [4]	0:35.44	1309.1
		Scott Galloway		1000m	400m	(0:08.99)	(0:11.75)	(0:12.34)	(0:12.22)	(0:11.54)	(0:11.90)		
5	6	MONGELICA	7	63.5	0:11.71	0:08.73 [4]	0:20.50 [4]	0:32.85 [4]	0:45.33 [5]	0:57.04 [5]	1:08.84 [5]	0:35.42	1305.9
		Brooke Ainsworth		1000m	400m	(0:08.72)	(0:11.78)	(0:12.35)	(0:12.47)	(0:11.71)	(0:11.80)		
6	9	WE WANT IT ALL	2	63.4	0:11.75	0:08.79 [5]	0:20.58 [5]	0:32.99 [5]	0:45.50 [6]	0:57.25 [7]	1:09.08 [6]	0:35.44	1303.2
		Wayne O'Connell		1000m	400m	(0:08.78)	(0:11.79)	(0:12.42)	(0:12.50)	(0:11.75)	(0:11.83)		
7	8	SHE WON'T LISTEN	5	63.4	0:11.58	0:08.91 [7]	0:20.81 [7]	0:33.18 [7]	0:45.61 [8]	0:57.19 [6]	1:09.08 [7]	0:35.46	1311.7
		Peter Graham		400m	400m	(0:08.90)	(0:11.90)	(0:12.38)	(0:12.42)	(0:11.58)	(0:11.90)		
8	12	QUALIFY	3	62.9	0:11.65	0:09.23 [11]	0:21.25 [11]	0:33.63 [11]	0:46.01 [11]	0:57.81 [11]	1:09.72 [11]	0:35.37	1304.5
		Rikki Palmer		Finish	Finish	(0:09.23)	(0:12.02)	(0:12.38)	(0:12.37)	(0:11.80)	(0:11.92)		
9	5	MISS CRONULLA	6	62.5	0:11.67	0:08.90 [6]	0:21.06 [10]	0:33.54 [10]	0:45.87 [10]	0:57.54 [10]	1:09.46 [9]	0:35.56	1310.8
		Raymond Spokes		400m	400m	(0:08.90)	(0:12.15)	(0:12.49)	(0:12.32)	(0:11.67)	(0:11.92)		
10	7	MORGAUSE	10	62.2	0:11.75	0:08.99 [9]	0:21.05 [9]	0:33.38 [9]	0:45.57 [7]	0:57.32 [8]	1:09.36 [8]	0:35.86	1307.4
		Andrew Mallyon		400m	400m	(0:08.98)	(0:12.07)	(0:12.33)	(0:12.19)	(0:11.75)	(0:12.04)		

Scratched: Elysia (3), Compliance (10), Kallie (11)

Report Created: Mon 4 November 2019 17:47 GMT (Note: Timing is based on position data)

[] Ranking at each section and finish .:-..- No data available at this section

NA No data available

TAB Saddle cloth number

DNF Did not finishDNT Did not track



Page 10/13



Race 7: CAV AUDIO VISUAL SECURITY F&M MAIDEN PLATE - 1300m



04 November 2019 - 17:39

Track Rating: Good 3, Weather: Fine, Rail Position: True

Fie	ld Tir	To Go nes B Horse	Barrier	Top Speed [km/h]	Fastest 200m	1200m 0:08.49 (0:08.49)	1000m 0:20.14 (0:11.65)	800m 0:32.50 (0:12.35)	600m 0:44.99 (0:12.48)	400m 0:56.69 (0:11.70)	200m 1:08.27 (0:11.58)	Last 600m	Distance Travelled [m]
11	1	AUREOLA	1	63.0	0:11.86	0:08.98 [8]	0:20.84 [8]	0:33.26 [8]	0:45.67 [9]	0:57.53 [9]	1:09.58 [10]	0:35.88	1303.5
		Noriyuki Masuda		1000m	1000m	(0:08.97)	(0:11.86)	(0:12.43)	(0:12.40)	(0:11.87)	(0:12.04)		

Scratched: Elysia (3), Compliance (10), Kallie (11)

Report Created: Mon 4 November 2019 17:47 GMT (Note: Timing is based on position data)





Race 7: CAV AUDIO VISUAL SECURITY F&M MAIDEN PLATE - 1300m



04 November 2019 - 17:39

Track Rating: Good 3, Weather: Fine, Rail Position: True

Distance To Go Finish Field Times

1:19.97 Official (1:19.97)**Finish Time**

						(1110101)	Timon Timo		
Rank	TAB	3 Horse	Barrier	Top Speed [km/h]	Fastest 200m			Last 600m	Distance Travelled [n
1	13	TOOTS IS TOPS	11	64.4	0:11.58	1:19.97 [1]	1:19.97	0:34.98	1305.8
		Jake Bayliss		1000m	200m	(0:11.70)			
2	14	VOLTRI	9	63.3	0:11.59	1:20.36 [2]	1:20.41	0:35.13	1303.0
		Jag Guthmann-Chester		1000m	200m	(0:11.84)			
3	4	LOCUST	12	64.1	0:11.70	1:20.49 [3]	1:20.54	0:35.40	1308.2
		Matthew McGuren		1000m	1000m	(0:11.92)			
4	2	CALABRIA	4	63.5	0:11.54	1:20.75 [4]	1:20.77	0:35.44	1309.1
		Scott Galloway		1000m	400m	(0:12.00)			
5	6	MONGELICA	7	63.5	0:11.71	1:20.74 [5]	1:20.77	0:35.42	1305.9
		Brooke Ainsworth		1000m	400m	(0:11.91)			
6	9	WE WANT IT ALL	2	63.4	0:11.75	1:20.94 [6]	1:20.96	0:35.44	1303.2
		Wayne O'Connell		1000m	400m	(0:11.86)			
7	8	SHE WON'T LISTEN	5	63.4	0:11.58	1:21.07 [7]	1:21.10	0:35.46	1311.7
		Peter Graham		400m	400m	(0:11.98)			
8	12	QUALIFY	3	62.9	0:11.65	1:21.38 [8]	1:21.40	0:35.37	1304.5
		Rikki Palmer		Finish	Finish	(0:11.65)			
9	5	MISS CRONULLA	6	62.5	0:11.67	1:21.43 [9]	1:21.46	0:35.56	1310.8
		Raymond Spokes		400m	400m	(0:11.97)			
10	7	MORGAUSE	10	62.2	0:11.75	1:21.44 [10]	1:21.48	0:35.86	1307.4
		Andrew Mallyon		400m	400m	(0:12.07)			

Scratched: Elysia (3), Compliance (10), Kallie (11)

Report Created: Mon 4 November 2019 17:47 GMT (Note: Timing is based on position data)

[] Ranking at each section and finish No data available at this section

No data available NA

TAB Saddle cloth number DNF Did not finish Did not track

DNT



Page 12/13



Race 7: CAV AUDIO VISUAL SECURITY F&M MAIDEN PLATE - 1300m



04 November 2019 - 17:39

Track Rating: Good 3, Weather: Fine, Rail Position: True

Distance To Go Finish

Field Times 1:19.97 Official (1:19.97) Finish Time

1000m

1000m

(0:11.97)

Rank TAB Horse	Barrier Top Spe [km/h				Last 600m	Distance Travelled [m]
11 1 AUREOLA	1 63.0	0:11.86	1:21.55 [11]	1:21.57	0:35.88	1303.5

Scratched: Elysia (3), Compliance (10), Kallie (11)

Noriyuki Masuda

Report Created: Mon 4 November 2019 17:47 GMT (Note: Timing is based on position data)



Page 13/13